EN10 Series

NEMA-3R Rated Pictogram Exit Sign; 10" Legend



FEATURES

- NEMA-3R rated
- Gasketed fiberglass housing designed specifically for industrial applications
- Sealed, vandal-resistant polycarbonate faceplate
- Suitable for cold-weather: -20°C (-4°F) for AC/DC
- Wall or ceiling mounting; wall or ceiling brackets available for easy installation
- Normal AC and emergency DC operation 120 to 347 VAC input; 6 to 24 DC input
- Certified for 160' viewing distance. Ideal for large facilities with high ceilings
- Supplied standard with two pictogram films for direction selection
- Meets or exceeds CSA C22.2 No.141-15 See warranty details at: www.tnb.ca/en/brands/emergi-lite





TYPICAL SPECIFICATIONS

Supply and install **Emergi-Lite® EN10 Series** LED Pictogram Exit Sign. The equipment shall be NEMA-3R rated and operate with universal two-wire AC input voltage from 120VAC to 347VAC at less than 3W per face and universal two-wire DC input voltage from 6VDC to 24VDC at less than 3W per face. The housing shall be of grey fiberglass, gasketed, specially designed for industrial environment. The sealed front cover shall be constructed of heavyduty vandal-resistant transparent polycarbonate of 4mm thickness and shall be bent around the back box for increased rigidity. The front cover will feature an illuminated legend with a running man pictogram.

The equipment shall be suitable for wall or ceiling mount and be designed specifically for high abuse areas, wet locations, dust and oil-tight applications.

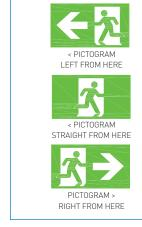
The equipment shall be NEMA-3R and CSA 22.2 No.141-15 standard. The equipment shall be **Emergi-Lite®** Model: _

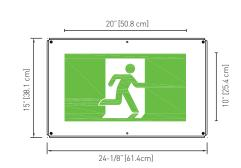
WIRE GUARDS

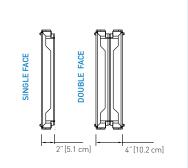
460.0103-E	Wall Mount
460.0104-E	Ceiling Mount

DIMENSIONS

Dimensions are approximate and subject to change.







POWER CONSUMPTION AND UNIT RATING

MODEL	AMBIENT TEMPERATURE	AC SPECS (SINGLE FACE)1		DC SPECS		
AC-only	-40°C +40°C	120 to 347Vac	0.06 to 0.18 A	Less than 3W	_	_
AC/DC	-40°C +40°C	120 to 347Vac	0.06 to 0.18 A	Less than 3 W	6 to 24Vdc	Less than 3 W
Self-powered	25°C ± 5°C	120 to 347Vac	0.13 to 0.38 A	Less than 7 W	Ni-Cd battery	120 minutes

^{*} X2 for double face

ORDERING INFORMATION

SERIES	FACES	VOLTAGE	OPTION
EN10= 10" Pictogram Nema-3R Exit Sign	1= Single face 2= Double face	U= 120 to 347VAC, 6 to 24 VDC [-40 to +40°C] U00= AC Only 120 to 347VAC [-40 to +40°C] I= Self-Powered 120 to 347VAC [25°C ± 5°C], 120 minutes	U9= arrow up D9= arrow down U4= arrow up 45° D4= arrow down 45°

EXAMPLE: EN102U00