Specifications – Rigid metal conduit / PVC-coated rigid metal conduit

### **Ref. CEC Rule 12-1000**

Rigid metal conduit affords maximum mechanical protection to conductors within the raceway.

Rigid metal conduit can be installed indoors and outdoors, in dry locations or wet locations, exposed or concealed, in all atmospheric conditions and in hazardous locations.

Galvanized rigid steel conduit installed in concrete does not require supplementary corrosion protection. Galvanized rigid steel conduit installed in contact with soil does not generally require supplementary corrosion protection. However, when buried in corrosive soil (corrosive soil is characterized by low resistivity of less than 2,000 ohm-centimeter) or cinders, a protective coating of bitumastic, asphalt-based paint or a PVC coating is applied to the conduit. CEC Rule 12-934 requires that rigid steel conduit installed in or under permanently moist cinder fill be encased in at least two inches of cinder-free concrete unless the conduit is at least 18 inches below the fill. Steel conduit protected from corrosion solely by enamel can only be used indoors and in occupancies not subjected to severe corrosive influences.

Rigid nonferrous metal conduit (aluminum) cannot be directly embedded in concrete containing soluble chlorides such as calcium chloride; unwashed beach sand, seawater or coral-bearing aggregates. However, if adequately treated by a protective coating of bitumastic or asphalt-based paint or PVC coating, the conduit can be installed in concrete containing chlorides.

Supplementary nonmetallic coatings presently used on ferrous rigid metal or nonferrous metal have not been investigated for resistance to corrosion.

CEC Rule 12-920 requires that when conduit enters a box or fitting, a bushing must be provided to protect wires from abrasion unless the design of the box or fitting provides equivalent protection. According to CEC Rule 12-906, where No. 8 or larger ungrounded conductors enter or leave a conduit, an insulating bushing with a smooth, well-rounded insulating surface must be provided to protect conductors unless the terminating fitting is equipped with an insulated throat, firmly secured in place providing equivalent protection. The insulating bushing or insulating material must have a temperature rating of not less than the insulation temperature rating of installed conductors. When conduit bushings are constructed wholly of insulating material, a locknut must be installed both inside and outside of the enclosure to which the conduit is attached.

Fittings and couplings are required to be of concrete-tight type when embedded in masonry or concrete or in dry locations and of the raintight type when installed in wet locations.

In wet locations or locations where walls are frequently washed or where there are surfaces of absorbent materials, the entire wiring system including boxes, fittings, conduit and cables must be supported such that there is at least ¼ inch air space between it and the supporting surface (CEC Rule 2-122).

CEC Rule 12-3022 requires that the raceways be metallically joined together into a continuous electric conductor and must be mechanically connected to all boxes, fittings and cabinets as to provide effective electrical continuity.

Conduit is required to be supported adequately and conduit bends in one run are restricted to the equivalent of four quarters, i.e. 360 degrees, total.

Specifications - Rigid metal conduit / PVC coated rigid metal conduit

# For further details and complete information, please refer to the following:

- 1. ANSI C80.1 Rigid steel conduit zinc coated, specifications for
- 2. ANSI C80.2 Rigid steel conduit, enameled, specifications for
- 3. ANSI C80.5 Rigid aluminum conduit. Specifications for
- ANSI C80.4 Fittings for rigid metal conduit and electrical metallic tubing, specifications for
- WW-C-581 Federal Specification, conduit, metal, rigid & coupling, elbow, and nipple, electrical conduit, zinc coated
- 6. WW-C-540 Federal Specification, conduit, metal, rigid (electrical, aluminum)
- 7. WW-C-571 Federal Specification, conduit, metal, rigid, and coupling, elbow, and nipple, electrical conduit enameled
- 8. UL 6 Standards for safety. Rigid metal conduit
- 9. UL 2142 Standards for safety. Intermediate metal conduit

- 10. CEC section 12-1000 Rigid and flexible conduit
- 11. CSA C22.2 NO. 45 Safety standards for rigid metal conduit
- 12. CSA C22.2 NO. 18 Safety standards for outlet boxes, conduit boxes and fittings
- 13. NEMA FB-1 Standards publication: Fittings and supports for conduit and cable assemblies
- 14. A-A-50553 Federal Specification: Fittings for conduit metal rigid (thickwall and thinwall [EMT] type)

### Please note

The excerpts and other material herein, whether relating to the Canadian Standards Association, the Underwriters Laboratories, Inc. listing, to industry practice or otherwise, are not intended to provide all relevant information required for use and installation. Reference to original or primary source material and data is mandatory before any application or use is made of the product.

Suggested specifications for rigid metal conduit/PVC coated rigid metal conduit and fittings

01 Series 1276 conduit strap

02 Series 690 conduit support

03 Series 700 adjustable beam clamp

04 Series 1350 conduit spacer

05 Series 140 locknut

06 Series 106 bonding locknut

07 Series 5302 sealing gasket

08 Series 370 threaded hub (raintight)

- · Conduit shall be securely fastened in place, at intervals as specified by the code, using suitable straps, hangers and other supporting assemblies as indicated on plans and as manufactured by ABB, series 1276, 690 and 700. All strap hangers and supporting assemblies shall be of rugged construction capable of supporting weight with a reasonable factor of safety and shall be adequately protected against corrosion. Where applicable, it shall conform to Canadian Standards Association Standard C22.2 No. 18.
- · In wet locations or in locations where corrosive conditions are present, vertical and horizontal runs of conduit shall be firmly supported so that there is at least 1/4 in. air space between the conduit and the wall or supporting surface. Spacers and supporting straps shall be of malleable iron construction, hot dipped galvanized conforming to Canadian Standards Association Standard C22.2 No. 18 such as series 1276 straps and series 1350 spacers. Nonferrous metal straps and spacers may be substituted as required.
- · Where threaded conduit terminates into a threadless opening, a locknut shall be provided both inside and outside the box or enclosure and the conduit end shall be fitted with an insulating bushing. In wet locations, a suitable gasket shall be provided between the outside locknut and the opening.
- · Locknuts shall be rugged, of hardened steel

- or malleable iron construction, electro-zinc plated and capable of cutting through protective coating on box or enclosure to ensure positive bond such as series 140.
- · Where raceway and associated fittings are used as part of an equipment grounding system, terminating fittings shall be equipped with bonding-type locknuts such as series 106 bonding locknuts. Sealing gaskets shall be constructed of oil-resistant/moisture-resistant rubber and shall be suitably protected by and permanently bonded to a stainless steel retainer such as series 5302.
- · Where threaded rigid metal conduit is installed outdoor or indoors or in locations exposed to continuous or intermittent moisture, a sealing hub-type terminating fitting shall be installed. Hubs shall be of malleable iron/steel construction, electro-zinc plated and equipped with a nylon insulated throat and oil-resistant/moistureresistant sealing ring as manufactured by ABB, series 370 or series H050-TB. Female taper hub threads shall be adequately relieved to prevent bottoming of conduit.
- · Hubs constructed of copper-free aluminum may be substituted when used with rigid nonferrous (aluminum) metal conduit, series 370AL or H050A.



Ω1






02

06



03





04

റമ



07

Suggested specifications for rigid metal conduit/PVC coated rigid metal conduit and fittings, continued

- 09 Series 485 PVC-coated threaded hubs (raintight)
- 10 Series 8123 threadless fitting (concrete-tight)
- 11 Series 8120 threadless coupling (concrete-tight)
- 12 Series 8125 set screw fitting (concrete-tight)
- 13 Series 8124 set screw fitting (concrete-tight)
- 14 Series 140 locknut
- 15 Series 1942 insulated nipple
- 16 Series 3210 knockout bushing

- For environmental conditions that are more than normally corrosive to exposed surfaces, hubs suitably protected with PVC coating such as series 485 shall be used.
- Where concrete-tight requirements must be met, or in dry locations, rigid metal conduit or intermediate metal conduit fittings and couplings shall be of the concrete-tight type. Fittings shall be rugged, of ferrous metal construction, electrozinc plated inside and outside and furnished with a nylon bushing as manufactured by ABB, series 8123 and 8120. Insulated set screwtype fittings such as series 8125 and 8124 may be substituted unless otherwise indicated on drawings.
- Components critical to performance such as set screws, split rings and locknuts shall be hardened or adequately designed to ensure positive bond between conduit and enclosure or conduit runs.

- All fittings of the system shall be capable of carrying ground fault currents per the following:
- ½ in. through 1½ in. size...10,000 amps RMS (duration of fault current 3 cycles)
- 2 in. and above...20,000 amps RMS (duration of fault current 3 cycles)
- All back-to-back nippling of boxes shall be done using locknuts and nylon-bushed nipples as manufactured by ABB, series 140 locknuts and series 1942 nipples. Nipples, or suitably designed bushings such as series 3210, shall also be used where conductors pass through either factory or field-punched, cut or drilled holes in metallic members.
- Where neither length of threaded conduit can be rotated, couplings such as series 674 shall be installed in conduit runs.



09



10




11




12



13



14



\_\_ 15



### \_. . .

# Rigid metal conduit fittings

Suggested specifications for rigid metal conduit/PVC coated rigid metal conduit and fittings, continued


- 17 Series 674 threaded coupling
- 18 Series 222TB insulating bushing
- 19 Series TRIB50 threadless rigid insulating bushing
- 20 Series 3870 insulated grounding & bonding bushing
- Where threaded or threadless conduit terminates outside a box or an enclosure, or where conduit is stubbed up, it shall be equipped with an insulated metallic or nonmetallic bushing such as series 1222 or TRIB50.
- Where code requires bonding and grounding of single or multiple rigid metal conduit or where positive bonding and grounding of conduit to the box, enclosure or auxiliary gutter is required, the end of the conduit shall be equipped with an insulated metallic grounding and bonding bushing such as series 3870.
- Insulated metallic grounding and bonding bushing shall be approved for the purpose.
   It shall be of malleable iron/steel construction adequately protected against corrosion, assembled with an insulator listed or certified for 150 °C/302 °F application and flammability rating of 94V-0 with insulator positively secured in place.
- Bonding to enclosure shall not be dependent on locknut bushing-type contact but by a positive bonding means such as a hardened screw or equivalent.



17



18



19



Suggested specifications for rigid metal conduit/PVC coated rigid metal conduit and fittings

01 Cat. #CP8 KOPR-SHIELD\*

02 Cat. #AP8 ALUMA-SHIELD®

03 Series 1451 knockout plug

04 Series 1470 plug, conduit/fitting

\* Trademark of Jet-Lube, Inc.

- Rigid ferrous metal conduit or PVC-coated rigid conduit prior to coating shall be of the hot dipped galvanized type, adequately protected against corrosion inside and outside including threads, and conforming to the following applicable specifications:
- Rigid ferrous metal conduit Federal Specification WW-C-581/ANSI C80.1/UL 6/ CSA C22.2 No. 45
- PVC-coated ferrous metal conduit applicable listed under (i) and in addition conforming to NEMA Publication No. RNI-2005 (Type A) PVC coating on conduit and associated fittings shall have no sags, blisters, lumps or other surface defects and shall be free of holes.
- Rigid nonferrous metal conduit shall conform to Federal Specification WW-C-540/ANSI C80.5/ UL 6/CSA C22.2 No. 45.
- All field cuts shall be square, reamed and deburred. Conduit threads shall be tapered for entire length with ¾ in. taper per ft. Conduit threads prior to assembly shall be clean and coated with grease metallic-type conductive compounds such as series CP8 KOPR-SHIELD for ferrous conduit or series AP8 ALUMA-SHIELD for nonferrous (aluminum) conduit as manufactured by ABB.
- To prevent ingress of plaster, dirt, trash or moisture in raceways, boxes, fittings and equipment during course of construction, all open ends shall be closed with rugged thermoplastic plugs as manufactured by ABB, series 1470 and 1451. Plugs shall be firmly secured in place to provide adequate seal and shall be functionally unaffected by moisture. Thermoplastic plugs shall be rated at 105 °C/221 °F and have a UL flammability rating of 94V-1.





02





01

03